# **Topic Based Authoring: Why Bother?**

### Joan Lasselle

- Founder and President, Lasselle-Ramsay
- Helping clients move to structured content
- Partner: Linda Urban Communications and Just Systems



## Linda Urban



- Principal Consultant, Linda Urban Communications
- Work with writing teams to improve skills and create useful, usable content and instruction
- Current focus: up-front analysis and workplace research
- Partner: Lasselle-Ramsay and Just Systems

#### How this talk came about

- Our experience working with clients
  - Lots of potential benefits from topic-based authoring
  - Getting real benefits from it can be challenging
  - Some things seem to consistently trip groups up why is that?

Can we find a way to talk about what it really takes?

## What brought you here?

You saw the announcement for this webinar.

- What brought you here today?
- What are you hoping we will cover?

Please type in chat

## Poll: Where are you in the process?

- Just investigating topic-based authoring
- Know you want to implement
- Currently in DITA
- Currently in DITA and have CCMS
- In DITA, and now reworking your content

## Who this talk is for, and where we're headed

#### Investigating

- Moving forward...part way along
- Already in DITA & XML... now what?
- Define terms and identify benefits
- Find out what business problems you hope to solve
- Identify common pitfalls
- Present seven steps to success


We hope to have a conversation...not just lecture... please post your questions in chat as we go along

## **Topic-base authoring – hardly new!**

- Been around for decades
- Central to online help
- Came out of early work on information design
- Aligns with research on cognition and learning
- Not necessarily = DITA

# What is topic-base authoring?

- Writing technique
- Modular not linear
- Topics stand alone
- About one specific subject (it answers a question)
- Follow a consistent pattern
- Uses topic types (concept, task, reference, other...)



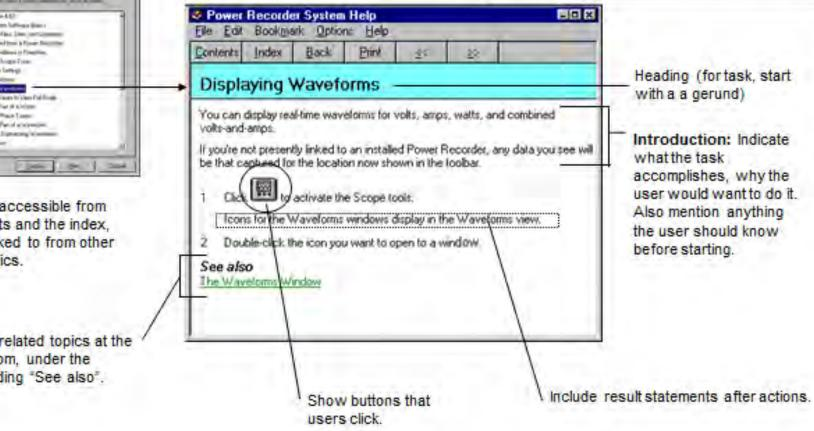
#### Procedural Topic (Task) Sample

and Discourt & states of Card a come over some 14447(1000)/journal.622 Progridatoria Lonno Latingo Barr Conversion of the law metalse Consumery Data Harmonian I from & Fromate Rescont (2) Instanting First Conditions in First, 19 2 Domin a ta hope loss Categories Lang ming Frank h View Publicate making For Halvison Comming Print Lane Magniney Fund adapted Antiqued Spracing Volume

Tasks are accessible from the contents and the index. and are linked to from other related topics.


> List related topics at the bottom, under the heading "See also".

Note: The editorial decisions shown in this handout reflect the decisions made for THIS help design. They are not wholesale recommendations for ALL help designs.

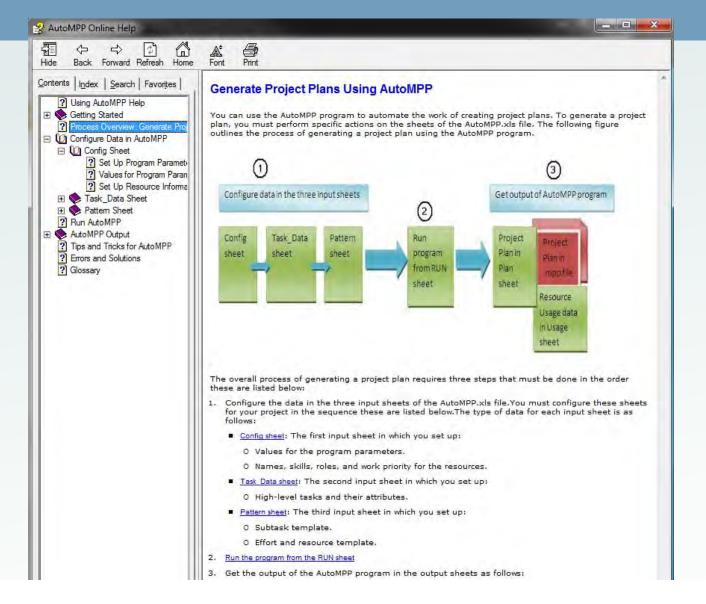


From the first "Online Help" class Linda taught, in 1999

## Today's focus is often Moving from linear content to modular



## After: Stand-alone, modular topics



# After: Stand-alone, modular topics

Hide Back Forward Refresh Home	Font Print
Contents       Index       Search       Favorites         ?       Using AutoMPP Help         Setting Started       ?       Process Overview: Generate Proj         ?       Configure Data in AutoMPP         ?       Config Sheet         ?       Set Up Program Parametol         ?       Values for Program Parametol         ?       Values for Program Parametol         ?       Set Up Resource Informed         ?       Task_Data Sheet         ?       Run AutoMPP         *       AutoMPP Output         ?       Tips and Tricks for AutoMPP         ?       Errors and Solutions         ?       Glossary	Process Overview         Set Up Resource Information         You set up the resource information in the columns E–J of Config sheet after entering the program parameters.         The values that you see in the resource information part of the Config sheet are example values, <u>View sheet</u> . You can overwrite these example values with ones appropriate for your project.         Prerequisites         Before you enter the resource related data in the Config sheet, you must enter the values for the program parameters. See <u>Set Up Program Parameters</u> for instructions.         Important:         Do not change the predefined columns headings because doing so can affect the functioning of the program.
	<ol> <li>To set up the resource data</li> <li>In column E, Resources, enter the initials of the resources that you assign to the project. The values populate the resource column of the project plan.</li> <li>In column F, % Availability, enter as a percentage the availability of the resources for the project. The values assign resources to tasks as per the availability of the resources for your project.</li> <li>In column G, Role, enter the roles of the resources in the project, for example, PM (Project Manager). The values assign the resources in the effort and resource template in the Pattern sheet.</li> <li>In column H, Tech, enter the technologies in which the resources work. The values help you relate resources with the technology or skill to assign them a task suited to their skill.</li> </ol>

### Why bother? Common challenges in the content landscape

Customer experience: improve access & usability

Shorter product cycles Increased maintenance load More customization

#### Do more with less

Process improvement, shorten writing cycles/review time

Support Agile development process

Support new output formats

Cut translation costs

Presented by Joan Lasselle and Linda Urban, October 4, 2012

0

# Poll: What's in your landscape? What are the challenges?

- Customer experience (improve access & usability)
- Shorter product cycles
- Support Agile development process
- Support new (and varied) output formats
- Do more with less
- Cut translation costs
- Something else? (type in chat)

# Can topic-based approach address those?

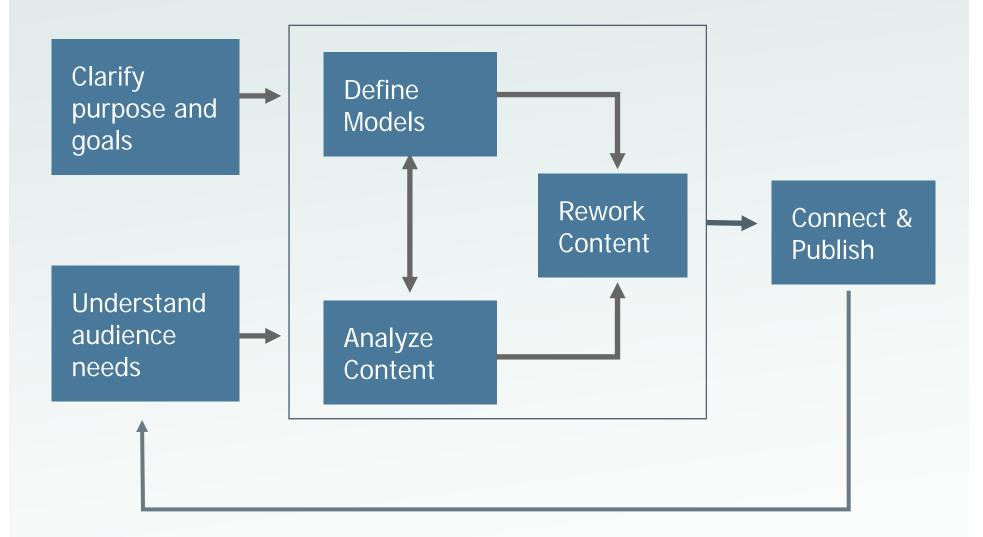
#### **Common Challenges**

- Customer experience (improve access & usability)
- Shorter product cycles
- Support Agile development process
- Support new (and varied) output formats
- Do more with less
- Cut translation costs

#### **Topic-based benefits**

- Consistent content, written to address user needs
- Modular topics allow shared authoring, faster reviews, flexible workflows
- Reduce, reuse, and repurpose
- Publish to multiple outputs

#### Nothing happens in a vacuum



## What gets overlooked and underestimated?

#### Clearly defining what you want to accomplish

- Business needs
- Customer/user needs
- How you will know if you've been successful?

#### Looking closely at what you have

- Need to analyze your content
- It's more than chunking, or converting to XML it's rethinking, and reworking

#### • Underestimating work and time: It takes more time than you think

- Analysis, tool selection, training (techniques and tools), designing your information model, prototyping...they all take time.
- Getting support and supporting your team
  - You must communicate the need and sell it appropriately
  - The skills aren't mastered in a 3-day training it's an ongoing, iterative process

#### Summary: Seven steps to follow

1. Get started—answer "why"

Define your goals, clarify your audience, and determine how you will measure success

- Build (and sell) your plan—answer "who, what, and when" Create urgency, identify your team, define milestones
- 3. Analyze your content
- 4. Create an information model Define topic types and topic clusters
- 5. Make time to rework the content ... And **not** at the same time as the next product release
- 6. Provide ongoing support, coaching, and feedback
- 7. Iterate: Process, content, and models

# Discussion

#### **Topic Based Authoring**

#### Joan Lasselle joan.lasselle@lr.com

Linda Urban linda@lucommunications.com

LasselleRamsay LEARN MO FREE RESOURCES Presentations WE DELIVER CONTENT THAT GETS Articles Events Archives JUST ASK OUR CUSTOMERS .... Who we are What we do How we do it Since 1982 Lasselle-Focus on the user-the rest Traditional approaches to Ramsay has helped global follows. Lasselle-Ramsay content and learning no Fortune 1000 companies helps you design content longer work. At Lasselleoptimize people, process, and learning based on how Ramsay we follow a sixand technology to leverage users work and what point process to shift your high value content to information is needed to focus from creating content improve customer improve their performance to delivering content-who experience, lower cost, and and gain business results. needs what, when and ensure higher performance. how. Learn more Learn more Learn more EMAIL NEWSLETTER ASK AN EXPERT Ready to get started? Not sure where to begin? Call Get the latest tips and us today for a free, no-obligation consultation. Our tricks, stay up to date on content experts will explain how targeted content the latest industry can help get you the results you need. developments, and follow our case studies. CALL US AT (650) 968-1220 Email: MON-FRI 9AM-5PM PST Subscribe >> © 2009 Lasselle-Ramsay, Inc. 101 Redwood Shores, Redwood City, California PH 650/968.1220, FAX 650/968.0949